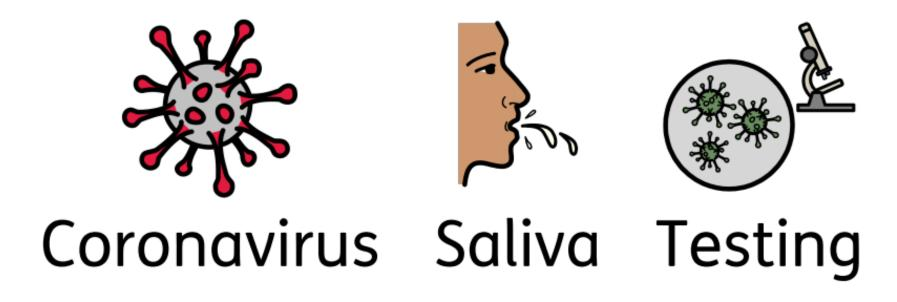


SEND resource pack

Symbol-Assisted Story

Saliva Test: Coronavirus Saliva Testing Process















Scientists can now use our saliva to find Coronavirus. The Saliva Test will



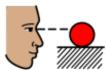














help find and stop the spread of Coronavirus. Scientists look at our saliva












with powerful microscopes to see if there is Coronavirus in our bodies

The testing pack looks like this.



Inside you will find:

- Saliva pots
- Labels (pot labels and bag labels)
- Small clear plastic bags
- Larger clear plastic bags
- Absorbent material
- Instructions and information

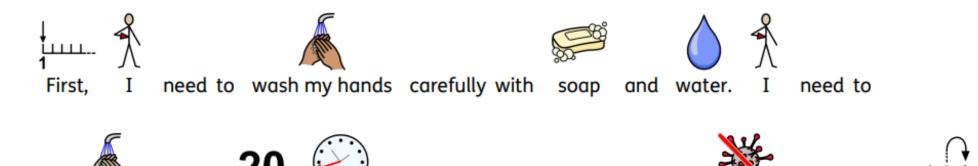


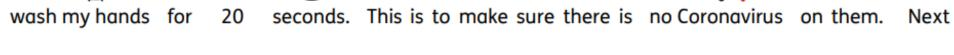
saliva clearly.

see

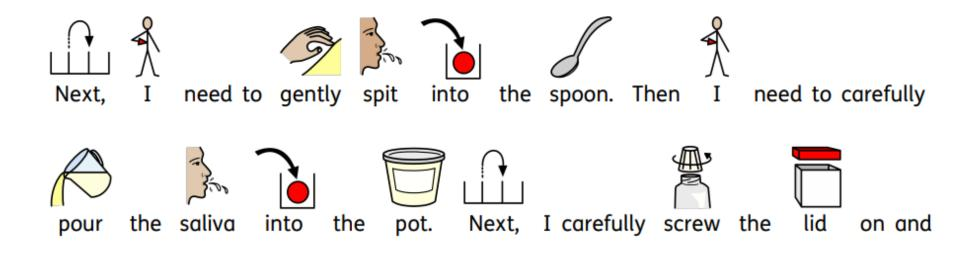
my

brush my teeth. This is to make sure the scientists can

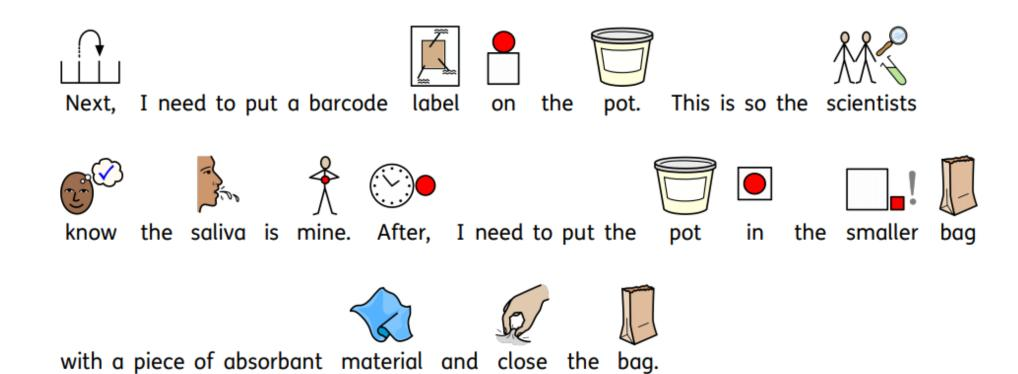


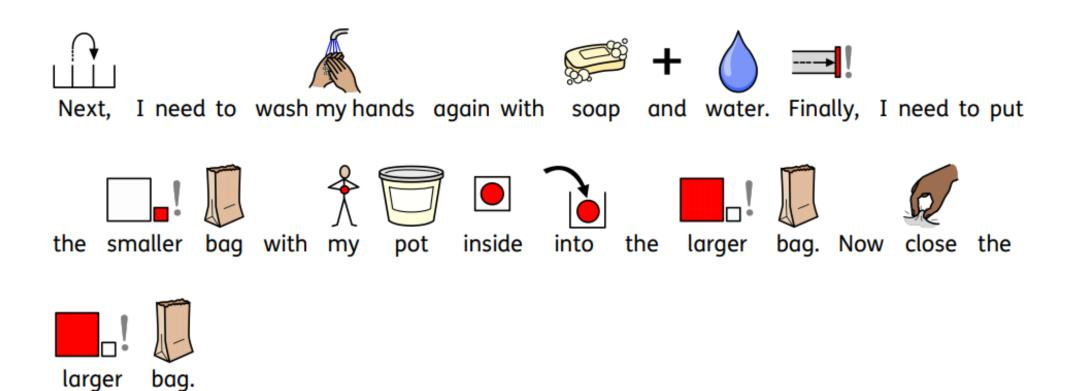






make sure it's tight.













It is now ready to take to school and put inside the collection box













The test will be taken from school to the laboratory where the scientists will













look for Coronavirus. The scientists will then text the result to my school an











